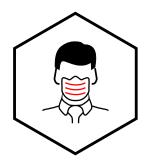


As leisure facilities begin to plan for opening and operation post lockdown easing. We have compiled some notes to assist customers currently owning or purchasing new arenas.

> Operation of individual TAG Arena's will be determined by the owner's own risk assessments and judgements. However, the information below may help in making these decisions.



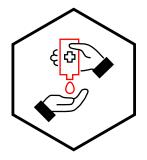




**USE OF FACE COVERING** 



**TEMPERATURE CHECKS** PRE ENTRY TO A FACILITY



PLAYER HAND SANITATION **ON ENTRY & EXIT** 



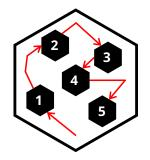
**ADEQUATE PPE FOR STAFF** 



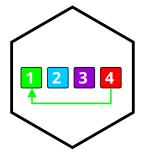
**OF MINIMUM 2m** 







**LINEAR ROUTE THROUGH ARENA** WITH INTERVAL TIMING



**LOWER REPEAT TRANSPONDER HIT COUNT** 



**TEMPORARILY ADJUST ARENA GAME TIME** 



**DO NOT RE-ISSUE WRISTBANDS**